

RADE ANGE	up to 5b+	5c to 6a+	6b to 7a	7a+ to 7c	7c+ and up	
o. OF OUTES		15	21	13	12	

S aint Photis is a quaint whitewashed chapel on the southwest coast of Kalymnos, with a crag of the same name towering next to it. Sector Saint Photis was originally created by the Remy Brothers in 2002, and more recently acquired new hard lines equipped by Simon Montmory, automatically elevating this charismatic crag to new heights, as one might say.

As importantly, perhaps, Simon and this author voluntarily rebolted most of the old lines at sector **Saint Photis**. The old lines were equipped with FIXE bolts from 2002 with AISI-303 stainless steel, which is not suitable for marine environments. The setting of both crag and chapel is beautiful and peaceful, on a secluded balcony overlooking the sea in the area of Kandouni.

The crag features four distinct sub-sectors: View of Chapel (left of the little white chapel), Chapel Wall (just to the right of the chapel), Icare (in the background, above and to the right) and Spiders (the far right wall at the same level with the church).

Sector **Saint Photis** is often energized by a cool sea breeze, and after climbing you can relax in the chapel's courtyard and use water from the well to make coffee.

Perfect timing: Simon Montmory is on "Kardamo" 8a (page 327) just as the Olympic Air turboprop takes off from the Kalymnos airport. FRED LABREVEUX



Climbing: On vertical walls and relatively high-quality rock. In the upper section in the big cave with stalactites are some top-quality hard routes at absurdly overhanging angles. The hardest routes were graded by Alexander Megos, who flashed or climbed most of them on his second go. So they may actually be even slightly harder, since he is one of the two climbers with the best onsight in the world (9a at the time of writing...!)

Conditions: Good for year-round climbing, except on very hot or humid summer days. The routes in Icare Cave are also protected from the rain.

Shade: Until 13:30 at View of Chapel; until 14:30 at Chapel Wall; until 14:30 inside Icare Cave (or 13:30 on the wall to the right of the cave and at routes #17 + #18); until 16:30 at Spiders; all day at Spiders Left.

Exposure: W

Kids: The path is good and enjoyable (though long), but the only area suitable for kids is the courtyard outside the little whitewashed church. **Approach**: From Masouri, drive to Kandouni beach and park there (36.968861, 26.934604). Alternatively, you can take the Masouri-Pothia bus, which makes a stop at Kandouni. As you face the water, go to the left end of the beach (south). A smooth and very scenic path starts there. The path goes to the chapel of St. Photis parallel to the sea. (The chapel is not visible at this point.) Walk along the path for approximately 25 min, or 2km. At some point the path splits (there is a cairn). Continue straight ahead (the left branch of the path goes to sector Monastery). Walk another 10 min, until you arrive at the tiny white chapel, then to sub-sectors View of Chapel and Chapel Wall. Sub-sector Icare is around the corner to the right (5 more minutes; steep). Walking time: 35 min.

See also: Crag Panorama on page 317.



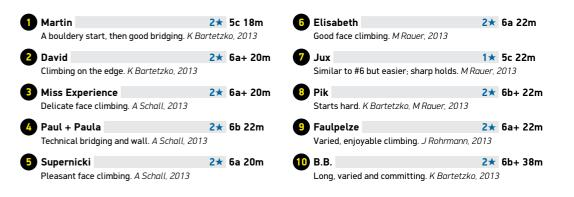
View of Chapel is a nice grey wall to the left of the little white church.

Attention: The sub-sector is quite new and routes have not been climbed much yet. It still needs traffic. Some big blocks were dislodged, but in August 2015 Jürgen Rohrmann cleaned some of the routes and removed the bolts from the routes "Mareike" and "Mareike Ext", which used to be between routes #5 and #6. The routes are better cleaned now, but be aware and know that the sector still needs traffic.

Climbing: Good and technical on a vertical wall.

Shade: Until 13:30. Exposure: W

Approach: See left. Then, before you get to the little white church, go left. Walking time: 35 min.





Chapel Wall is a pretty natural balcony overlooking the sea, with vertical brown rock on the left and a grey pillar on the right.

Climbing: On a vertical wall of relatively good quality. The brown rock can sometimes feel soapy or slippery.


Shade: Until 14:30. Exposure: W

Approach: See previous page. The cliff is just to the right of the white chapel. **Walking time**: 30 min.

Danone 2★ 6b 27m An intimidating and sustained wall. Sometimes greasy. C + Y Remy, 2002 2 Diablerets 2* 6a+ 27m A hard start. This was the Remy Brothers' first route in Kalymnos, dedicated to their climbing club in Switzerland. C + Y Remy, 2002 3 Omega 2★ 6c 25m A good wall climb; quite fingery. C + Y Remy, 2002 4 Picorama 2★ 7a+ 25m A steep start and a demanding final wall on good orange rock. C + Y Remy, 2002 1★ 6a 40m 5 George Livanos Long and a bit loose with spaced bolts. Dedicated to the famous French climber of the 1950s and '60s who was originally from Greece. A 70m rope is just enough if you

originally from Greece. A 70m rope is just enough if you belay from the level of the 1st bolt. Don't forget to tie a knot at the end of the rope. *C* + *Y Remy*, 2003 Kalenka 1★ 6a+ 40m

A 70m rope is just enough if you belay from the level of the 1st bolt. Don't forget to tie a knot at the end of the rope. C + Y Remy, 2003










Icare is a bit further up and to the right of the white chapel. It is a zone of Kalymnian-quality rock, i.e. excellent, with a large cave and vertical walls. The cave is "Megos-Land": it features out-of-this-world lines for those comfortable in the 7c-8c range, and the limestone walls are good for technical routes mainly between 6a-7c, but some hard 8th grade lines are also to be found here.

Climbing: Mostly hard, on a technical vertical wall and a cave with rock of superb quality.

Shade: Until 15:00 inside the cave; until 13:30 on the wall to the right. Exposure: W

Approach: See page 322. After the little white chapel, walk up and to the left.

Walking time: 35 min.



Anarrihisi		2*	7a 40m
A nice, long wall	and slab climb. S Mon	tmory, 20	012
To Doraki		3*	7c 25m
Beautiful rock a	nd a little surprise! S M	1ontmory	, 2012
Want a Beaut	iful Life	\$	8a+ 25m
A perfect wall w S Montmory, 201	ith superb holds and m 2	noves!	
Mal au Cœur		1	8b+ 35m
Another very ste	ep and fun climb. S Mo	ontmory,	2012
Beginner Sis		1	8b 20m
S Montmory, G K	opalides, 2012		
Pro Bro		5	8b+ 35m
	[:] "Beginner Sis". Very s der. S Montmory, G Kop		012

7 Les Mains Oranges	ſ	8b+ 35m
A steep climb with an ar the best in its grade, the S Montmory, 2012	5 5	


8 No Remorse	3★	7c+ 15m
Bouldery, sustained B Girardin, C + Y Rei	d, and committing until the v my, 2007	ery end.
Sans Le Figuier	3★	8a+ 30m
	emorse". Again, a fantastic a ng and an interesting finale.	thletic
10 Bye Bulli	1	8a+ 30m
A bouldery start, th	en easier. S Montmory, 2012	2
11 Kardamo	1	8a 30m

A stellar endurance route. The start is weird; best to pre-clip the first two QDs. S Montmory, 2012




		-	
2 Icare	Ĵ 7a+ 20m	22 Howl Lala	3*
The sub-sector's namesake is a sho		An interestingappetizer. S Monti	mory, 2012
climb, with moves on a steep wall a C + Y Remy, 2002	and on smooth holds.	Boulderaki	2*
e + + Keniy; 2002		A nice little boulder problem, as t	he name impl
3 Eftace	2★ 7c 25m	S Montmory, 2012	
An interesting wall and slab climb.	Well-bolted.	No.	24
S Montmory, 2012	(Vikos	2*
4 Erag	1★ 7a 25m	Worthwhile all the way on good of C + Y Remy, 2003	range and wh
Strenuous moves on crimps and a h		e i i nemy, 2005	
C + Y Remy, 2002		25 Oups	1*
		A sharp, crimpy climb, but with so	me interestir
Cartier	3★ 6a+ 25m	S Montmory, 2012	
Excellent and varied. C + Y Remy, 20	002	Captain Corelis	2*
Antarctic	2★ 6a 20m	The technical wall. C + Y Remy, 20	
The crack and small overhang. Not		The technicat watt. C + T Kenny, 20	05
The cruck and small overhang. Not		27 L'Endurance	1*
7 Antarctic Ext	1★ 6c 30m	The crimpy wall leads to a someti	mes sharp cr
The extension pitch is short and bo	uldery. S Montmory, 2012	C + Y Remy, 2003	
8 Hydria	1★ 6c+ 22m	28 Primo	2*
The hard, crimpy headwall. $C + Y Re$		Unusual for Kaly; follow the crack	
	any, 2002		
9 Bim Bam Boom	3★ 8a+ 25m	9 Speckknödel	2*
An amazing tufa boulder passage.	S Montmory, 2012	Pleasant easy climbing. A Schall, 2	2013
0 Ruhetag	3★ 8b+ 25m	Iki Kampai	2*
It means "rest day" in German, beca	use it was Alex Megos's	One hard move in the middle. J Ro	hrmann, 201.
day to relax. Ha ha, good one. S Mol			
The One	2* 7c+ 20m		

2★ 7b 15m olem, as the name implies. 2★ 6b+ 27m on good orange and white rock. 1★ 7a 27m ut with some interesting moves. 2★ 7a 27m Remy, 2003 1★ 7a 27m a sometimes sharp crack. 2★ 6b 27m the crack + corner. C+Y Remy 2003 2★ 5c 20m A Schall, 2013 2★ 6b+ 24m ddle. J Rohrmann, 2013



3★ 7b+ 25m



Spiders is a very peaceful place with a unique view to the south face of Telendos.


Climbing: On vertical or slightly overhanging white and brown rock, with smooth, sometimes slippery holds.

Shade: Until 16:00-16:30. Exposure: NW

Approach: See page 322 for the path to Saint Photis. When you get to the chapel, don't go left to the cave but follow the main path. You will see a cairn and red marks on a little path to your left. Follow the marks to the cliff.

Walking time: 40 min.





Isihia	3★ 6b+ 25m	B The Story of the TE-6A	1★ 6a 28m
Really nice after the 2nd bolt. For sa bolt from the route to the right. <i>S Ma</i>	<i>v</i> : 1	A technical wall. Be careful, the be is always sandy. N Szawrowski, 20	5 5
Sweat and Dust	2★ 6b 25m	9 Saganaki	2★ 6c 25m
Hard to onsight, as it is on unusual v 5 Montmory, 2015	vhite rock.	Starts together with "The Story" on the right. N Szawrowski, 2014	, then follows the crack
Vish You Were Here	2★ 6b+ 35m	10 La Chute du Calife	2★ 7b+ 30m
Jse a long sling or QD at the middle 5 Montmory, 2015	part to avoid rope drag.	Another technical route. N Szawro	owski, 2013
		11 A Mon Étoile	2★ 7c 30m
Shade	2★ 6a+ 35m	A technical and powerful line. N S.	zawrowski, 2013
5 Montmory, 2015		12 Utopist	2★ 7b+ 30m
lberto Dubito	2★ 6c 35m	A steep tufa and pumpy pockets le	
ood climbing on a steep, crimpy pil	lar. S Montmory, 2015	N Szawrowski, 2013	au to a tricky finate.
emi	3★ 7c 30m	1 The Dreamer	3★ 7c 30m
n interesting passage on unusual h	,	Shares the first five bolts with "Ut tufa on the right until a bouldery r	
Relax	2★ 7b+ 30m		
Bouldery at first, then easier. S Mon	tmory, 2015	14 Afrodiane	1★ 7b 18m
		A bouldery, athletic start leads to N Szawrowski, 2013	pleasant climbing.